
Evergreen

Shared Ownership



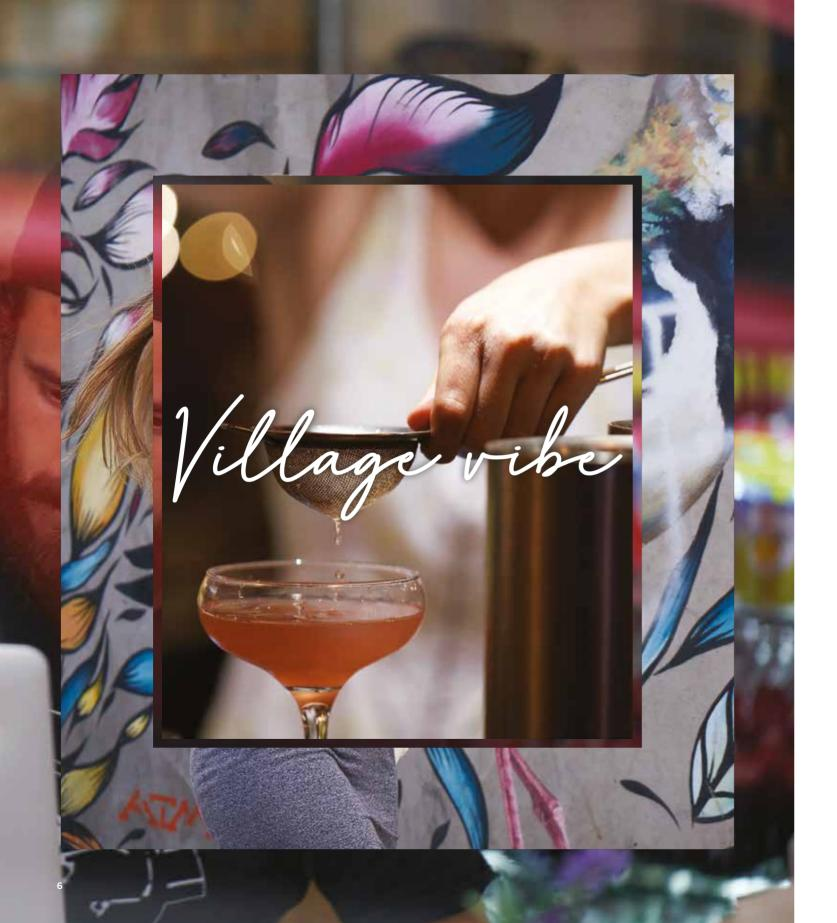
Welcome to Evergreen

Surrounded by the eclectic energy of North London, Evergreen is an elegant enclave of modern homes with a tranquil garden square at its heart.

Affording a lifestyle that perfectly balances the energy and excitement of a corner of London renowned for its vast array of places to eat and drink and things to do, with the relaxing sense of calm that comes from living in a home adjacent to a quiet, verdant garden square.

Evergreen offers an exclusive collection of 133 apartments, with 117 for outright sale and 16 available for shared ownership, alongside a new health centre situated on Green Lanes. The homes have been designed to complement the character of the local area, whilst providing the latest in 21st century style, comfort and convenience.













An area with that North London village vibe.

Evergreen offers North London living at its most eclectic, creative and stylish, rich in heritage and culture. Green Lanes has a vibrant Turkish and Cypriot culture which is best exemplified in the fantastic Turkish restaurants which have a vast selection of traditional dishes. Surrounding these restaurants are a huge array of coffee shops, independent local stores, bars and restaurants with a wide choice of cuisine.



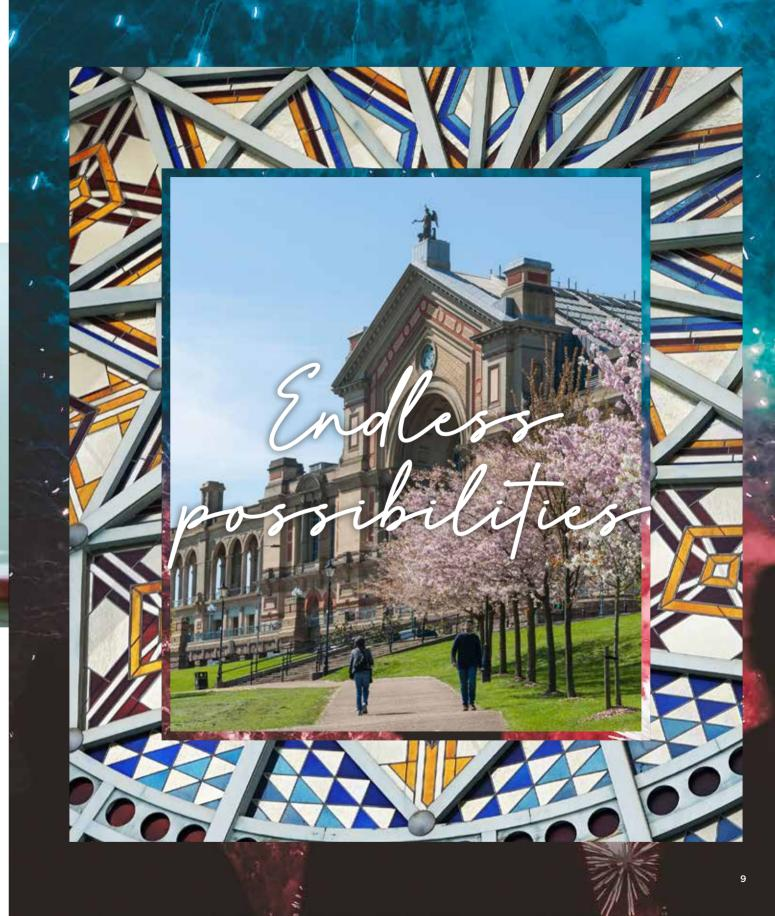
GAIL'S

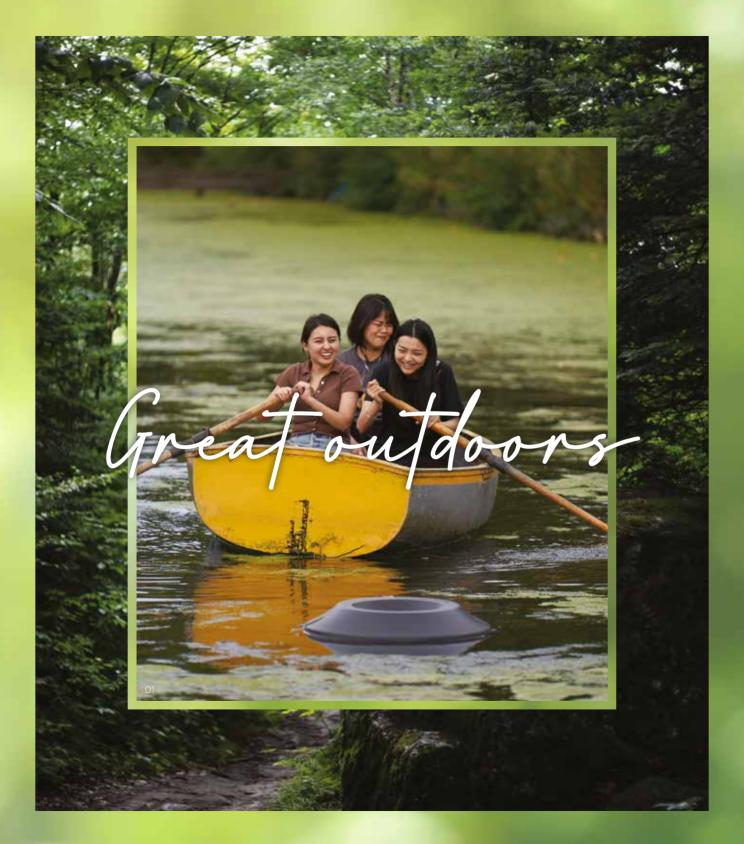
An almost endless choice of things to see and do.





The London Borough of Haringey boasts an annual calendar of world-class festivals and events at renowned venues including Alexandra Palace and Finsbury Park - two of London's most spectacular creations of the Victorian era as well as an array of fantastic local options with cosy picturehouses in Crouch End and Woodgreen. The opportunities around you are almost endless, in a world to call your own.

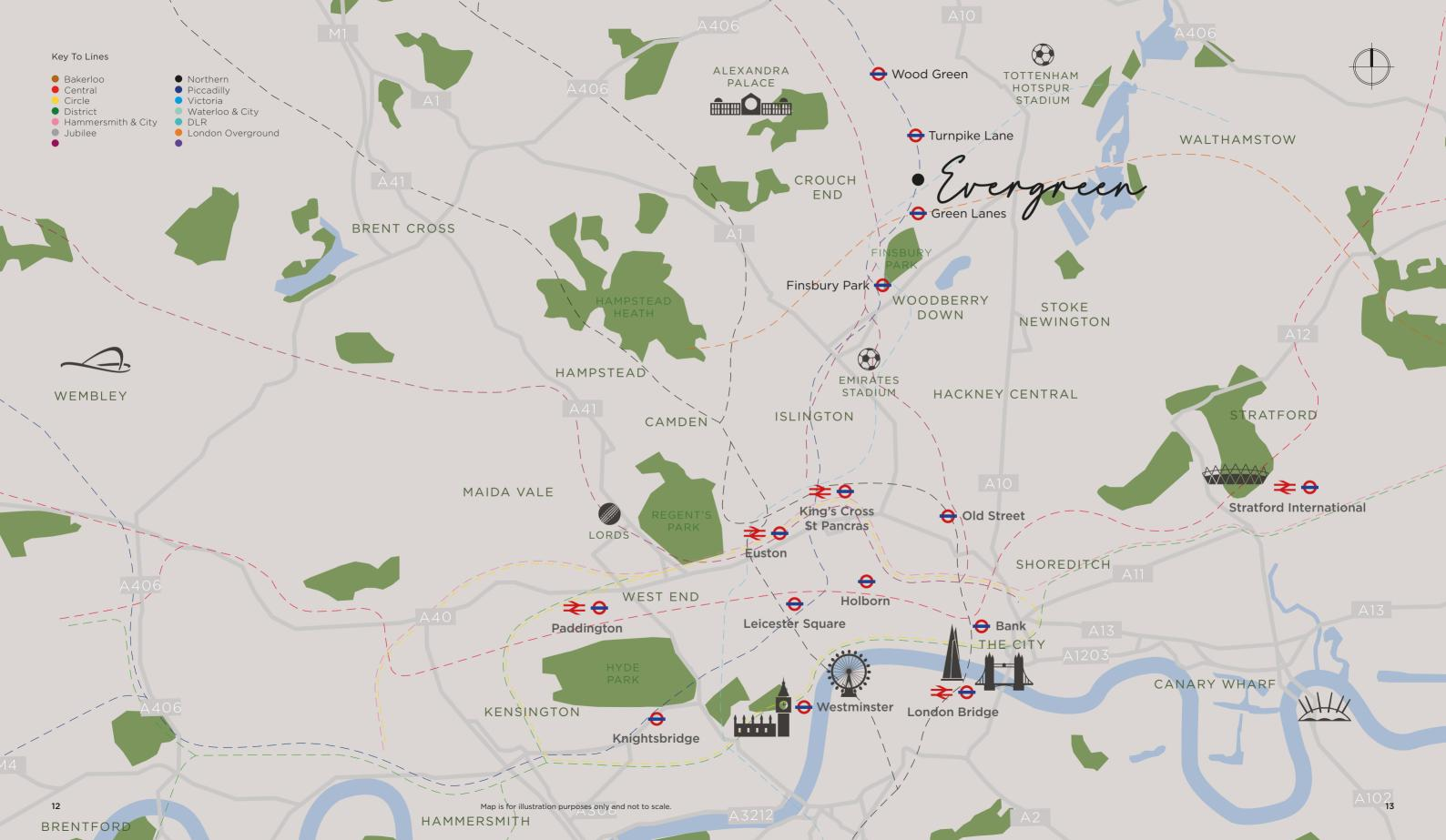




- 01 New River, Finsbury Park 02 Woodberry Wetlands nature reserve 03 Haringey Parkland Walk



Green Lanes, historically named for the series of connecting greens and pastures winding into central London, now links a series of North Londons most iconic green open spaces, all within easy walking distance of your new home. From the 300 acres of Finsbury, Alexandra and Ducketts Park, and the expansive reservoir and wetlands reserve at Woodberry Down, there's outdoor spaces for everyone to enjoy. Discover skate parks and tennis courts for the more energetic, or tranquil parkland dotted with ponds, river and streams for those in search of a slower pace of life. From bowling greens to flower gardens, boating lakes to open water swimming, just



Evergreen is perfectly placed for easy access to the heart of London. Turnpike Lane station iust a short walk away and travel times to central London's Leicester Square in just 20 minutes. And regular bus services also heading in every possible direction.

Closer to home, the quirky, artisan corners of Highgate and Crouch End are just a short stroll away, and it's an easy cycle to the green expanses of Hampstead Heath, Clissold Park and Hackney Marshes. Head south to explore the scene of Dalston and London Fields with weekends spent at London hotspots Broadway Market and Columbia Road Flower Market.



- Bakerloo
- Central
- Circle District
- Hammersmith & City Jubilee
- Metropolitan
- Northern
- Piccadilly
- Victoria
- Waterloo & City
- DI R
- London Overground
- Elizabeth







Walk

(from N8 ORA)

Ducketts Common 6 minutes

Downhills Park 11 minutes

Harringay Green Lanes Station 11 minutes

Turnpike Lane 11 minutes

Hornsey Station 14 minutes

Hornsey 22 minutes

Alexandra Park 29 minutes

The Castle Climbing Centre 29 minutes

Crouch End 32 minutes



Bike

(from N8 ORA)

West Reservoir Centre 8 minutes

Finsbury Park Station

9 minutes

Crouch End 14 minutes

Emirates Stadium 17 minutes

Alexandra Palace 18 minutes

Go Ape 18 minutes

London Field's Lido 21 minutes

Highgate Wood 21 minutes

King's Cross 24 minutes



King's Cross 27 minutes

Holborn 29 minutes

Leicester Square 31 minutes

Oxford Circus 32 minutes

Farringdon 35 minutes

Westminster 40 minutes

Bank 40 minutes

Westfield Stratford City 40 minutes

Paddington 50 minutes



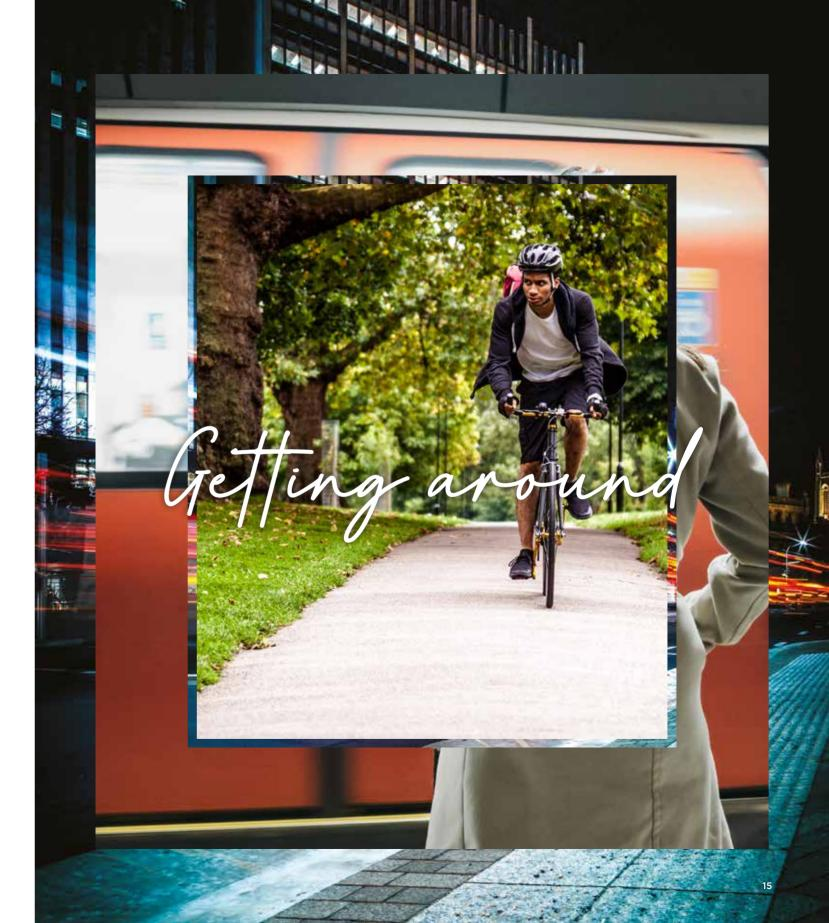
Public Transport

(from N8 ORA)











London's business and cultural destinations are within easy reach. From the newly transformed King's Cross campus and techcentric Old Street area to the well-established West End district.



Google




Primary Schools

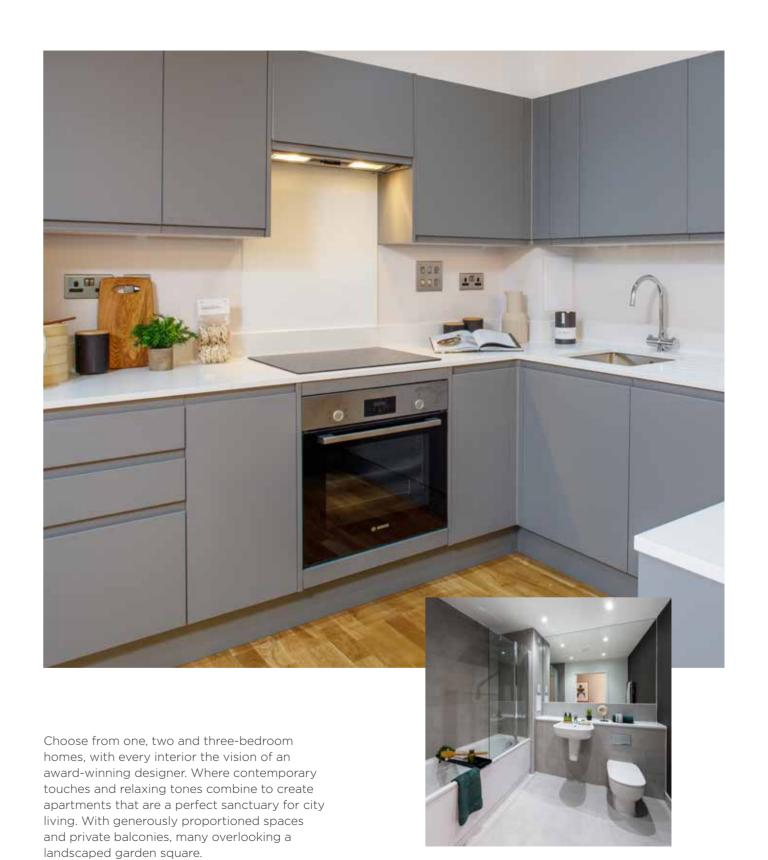
Harris Primary Academy Philip Lane Rating: Outstanding 15 minutes	g
Belmont Junior School Rating: Outstanding 17 minutes	g.
St Aidan's Voluntary Controlled Rating: Outstanding 20 minutes	g
Woodberry Down Community Rating: Outstanding	9

Secondary Schools

St Thomas More Catholic School Rating: Outstanding 21 minutes	
Harris Academy Tottenham Rating: Outstanding 23 minutes	
Woodside High School Rating: Outstanding 24 minutes	
Gladesmore Community School Rating: Outstanding	=





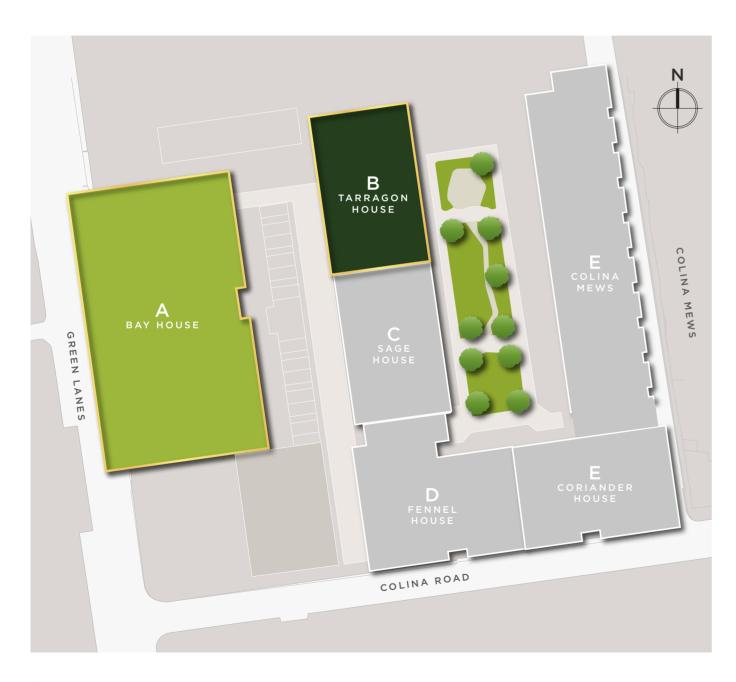





The Site Plan

- Block A Bay House
 One and two-bedroom shared ownership apartments
- Block B Tarragon House

 Three-bedroom shared ownership apartments





APARTMENT A102, A103* ONE BEDROOM FIRST FLOOR

TERRACE: APARTMENTS A102, A103 BALCONY: APARTMENTS A202, A203

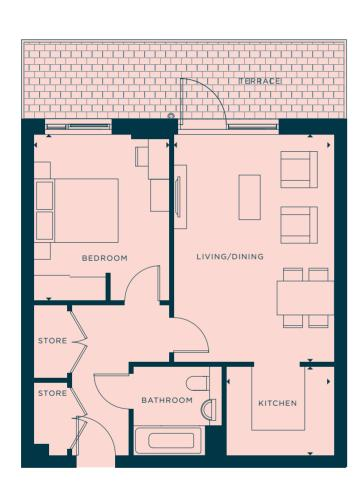


APARTMENT A101, A201, A204* TWO BEDROOM FIRST AND SECOND FLOOR

BALCONY (A201 & A204)

TERRACE: APARTMENT A101 BALCONY: APARTMENTS A201, A204





Total area	53.0 sq m	570.5 sq ft
Living/Dining	3.69m × 5.37m	12′1″ × 17′6"
Kitchen	2.45m × 2.10m	8′0″ × 6′8″
Bedroom	3.20m × 3.92m	10'4" × 12'8"

Mirrored

Floorplans shown are for approximate measurements only. Exact layo	uts and sizes may vary. All measurements may vary within
a tolerance of 5%. The dimensions are not intended to be used for car	pet sizes, appliance sizes or items of furniture.

Total area	74.0 sq m	797.0 sq ft
Kitchen/Living/Dining	3.61m × 7.57m	11'8" × 24'8"
Bedroom One	2.97m x 4.17m	9'7" x 13'6"
Bedroom Two	2.97m x 4.17m	9'7" x 13'6"

KITCHEN/LIVING/DINING

A101 A201	A202	A203	A204
A205	A206	A207	A208
<u> </u>			

STORE

TERRACE (A101 ONLY)

BEDROOM 2

BATHROOM

BEDROOM 1

* Mirrored Dimensions

Floorplans shown are for approximate measurements only. Exact layouts and sizes may vary. All measurements may vary within a tolerance of 5%. The dimensions are not intended to be used for carpet sizes, appliance sizes or items of furniture.

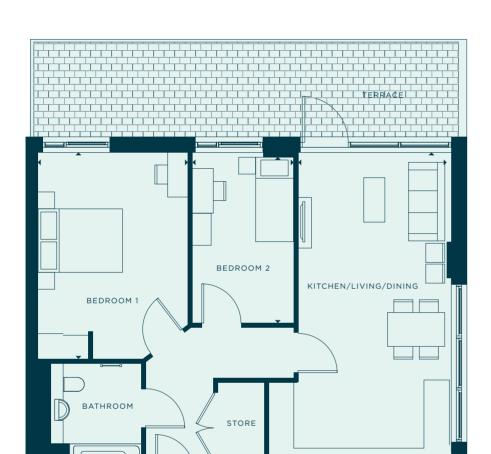
26 Bay House Floor plans 27

APARTMENT A104

TWO BEDROOM FIRST FLOOR







Total area	74.0 sq m	797.0 sq ft
Kitchen/Living/Dining	3.61m × 7.57m	11'8" × 24'8"
Bedroom One	3.55m × 4.87m	11'6" × 15'9
Bedroom Two	2.40m × 4.02m	7′8″ × 13′1″



Dimensions

Floorplans shown are for approximate measurements only. Exact layouts and sizes may vary. All measurements may vary within a tolerance of 5%. The dimensions are not intended to be used for carpet sizes, appliance sizes or items of furniture.

APARTMENT A105, A106*

TWO BEDROOM FIRST FLOOR

EXTENDED TERRACE AND SIDE WINDOWS AS SHOWN BELOW TO APARTMENT A105 ONLY



	STORE STORE STORE
KITCHEN/LIVING/DINING Structural column to apartment AIOS only	BEDROOM 2 BEDROOM 1
	I TERRACE I I I I I I I I I I I I I I I I I I I

Total area	78.4 sq m	843.8ft
Kitchen/Living/Dining	8.25m x 3.63m	27'0" x 11'9"
Bedroom One	4.60m x 3.06m	15'1" × 10'0"
Bedroom Two	4.60m x 2.87m	15'1" x 9'4"

A101	A102	A103	A104
A105	A106	A107	A108

* Mirrored

Floorplans shown are for approximate measurements only. Exact layouts and sizes may vary. All measurements may vary within a tolerance of 5%. The dimensions are not intended to be used for carpet sizes, appliance sizes or items of furniture.

28 Bay House Floor plans 29

TWO BEDROOM FIRST FLOOR











SIDE WINDOWS TO APARTMENTS A205 AND A208* ONLY



STORE STORE STORE
KITCHEN/ LIVING/DINING
BEDROOM 2 BEDROOM 1
TERRAGE!

Total area	81.0 sq m	872.0 sq ft
Kitchen/Living/Dining	8.25m x 5.34m	27'0" x 17'5"
Bedroom One	4.20m x 3.01m	13'7" x 9'9"
Bedroom Two	4.20m x 3.04m	13'7" x 9'9"

A101	A102	A103	A104
A105	A106	A107	A108

*	Mirrored		
	Dimension		

Floorplans shown are for approximate measurements only. Exact layouts and sizes may vary. All measurements may vary within a tolerance of 5%. The dimensions are not intended to be used for carpet sizes, appliance sizes or items of furniture.

Total area	73.0 sq m	786 sq ft
Kitchen/Living/Dining	4.43m x 6.45m	14'5" x 21'1"
Bedroom One	4.47m x 2.88m	14'6" x 9'4"
Bedroom Two	4.47m x 2.75m	14'6" x 9'0"

1202	A203	A204
	ŁL	
A206	A207	A208
	₩	

* Mirrored Dimensions

Floorplans shown are for approximate measurements only. Exact layouts and sizes may vary. All measurements may vary within a tolerance of 5%. The dimensions are not intended to be used for carpet sizes, appliance sizes or items of furniture.

30 Bay House Floor plans 31

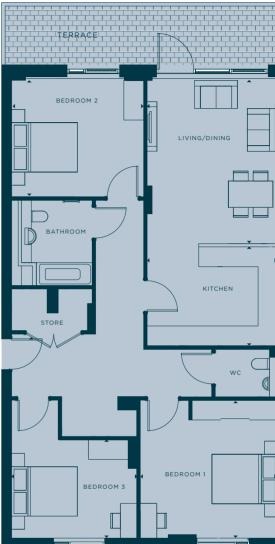
APARTMENT B001 THREE BEDROOM GROUND FLOOR





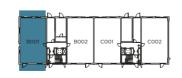
APARTMENT B002 THREE BEDROOM GROUND FLOOR





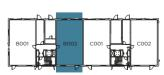
TERRACE

Total area	108.9 sq m	1173 sq ft
Kitchen/Living/Dining	7.54m x 3.97m	24'72 x 13'0"
Bedroom One	4.06m x 4.01m	13'3" x 13'1"
Bedroom Two	7.54m x 3.97m	24'72 x 13'0"
Bedroom Three	4.00m x 3.31m	13'1" x 10'8"



Floorplans shown are for approximate measurements only. Exact layouts and sizes may vary. All measurements may vary within a tolerance of 5%. The dimensions are not intended to be used for carpet sizes, appliance sizes or items of furniture.





Floorplans shown are for approximate measurements only. Exact layouts and sizes may vary. All measurements may vary within a tolerance of 5%. The dimensions are not intended to be used for carpet sizes, appliance sizes or items of furniture.

32 Tarragon House Floor plans 33

TARRAGON HOUSE

Specification

KITCHEN	1 BED	2 BED	3 BED
Fitted kitchen with white composite stone worktops and upstand	•	•	•
White glass splashback to the hob	•	•	•
Single stainless steel undermount sink with grooved drainer within composite stone worktop and chrome monobloc mixer tap	•	•	•
Single stainless steel under worktop oven, Bosch induction hob and extractor	•	•	•
Integrated 50/50 fridge/freezer	•	•	•
BATHROOMS	1 BED	2 BED	3 BED
White sanitaryware with contemporary chrome fittings	•	•	•
Concealed cistern WC with soft close seat & cover	•	•	•
Wall mounted hand basin with semi-pedestal and single lever mixer tap	•	•	•
Half height wall mirror above with demister pad	•	•	•
Bath	•	•	•
Combined bath filler & waste	•	•	•
Thermostatic bath shower mixer	•	•	•
Square slimline fixed shower head	•	•	•
Half height ceramic tiling to walls behind sanitaryware and full height around bath	•	•	•
Chrome finish heated towel rail	•	•	•
Porcelain floor tiles	•	•	•
ENSUITES	1 BED	2 BED	3 BED
White sanitaryware with contemporary chrome fittings		•	•
Concealed cistern WC		•	•
Hand basin with single lever mixer tap		•	•
Half height wall mirror above sanitaryware with demister pad		•	•
Shower tray with clear glass shower enclosure		•	•
Thermostatic shower mixer		•	•
Shower mixer, head and rail		•	•
Half height ceramic tiling to walls behind sanitaryware		•	•
Chrome finish heated towel rail		•	•
Porcelain floor tiles		•	•

ELECTRICAL & LIGHTING	1 BED	2 BED	3 BED
White LED downlights in kitchen areas, bathroom, en-suite and WCs	•	•	•
Pendant lights in hallway, living area and bedrooms	•	•	•
White plastic sockets and switches	•	•	•
Media plate outlet to living/dining area and bedroom(s)	•	•	•
Sky Q master socket to living area (subject to subscription)	•	•	•
BT master socket for telephone and broadband positioned in cupboard, further sockets to living/dining area and bedroom(s)	•	•	•
Video door entry system	•	•	•
HEATING & VENTILATION	1 BED	2 BED	3 BED
Mechanical Ventilation/Heat Interface Units	•	•	•
INTERNAL FINISHES	1 BED	2 BED	3 BED
Internal doors in white satin finish with satin stainless steel lever on rose door handles	•	•	•
Matt emulsion walls and ceilings	•	•	•
Satinwood white woodwork	•	•	•
Engineered oak flooring to hall, kitchen/living/dining areas	•	•	•
Fully carpeted bedroom(s)	•	•	•
Built-in wardrobe to bedroom one	•	•	•
PEACE OF MIND	1 BED	2 BED	3 BED
Each home will be independently surveyed during construction by the NHBC, who will issue their 10-year warranty certificate on completion of the home	•	•	•

Please note, whilst every effort has been taken to ensure that the information here is correct, it has been supplied as a guide. Clarion Housing reserves the right to amend the specification as necessary and without notification. All images displayed throughout are an example of Clarion Housing homes only, and may not correspond exactly to the available homes described in this brochure.

34 35



Shared Ownership



Shared Ownership is an excellent way for you to take your first steps onto the property ladder and become a homeowner. We've produced a full, step by step guide that you can find on the Latimer website, and given some key information here that you need to know.

Shared Ownership is also known as part buy, part rent and is designed to be a stepping stone to you owning your home outright. You buy a share of your home – as much as you can afford – starting from as little as 25% and rising up to 75% of the property's value. You then pay subsidised rent to us on the remaining share of your home.

Over time, you can buy more shares in your Shared Ownership home, meaning you can own your home outright. This process is known as 'staircasing'. It is a good idea to start thinking about staircasing even before you buy, so you have a plan for owning more of your property.

The deposit required for a Shared Ownership mortgage is lower than if you were purchasing a property outright. This is because it is calculated on the initial share you are purchasing, rather than the full value of the property.



AM I ELIGIBLE FOR SHARED OWNERSHIP?

To be eligible for Shared Ownership you will need to meet certain requirements set by Homes England and the Greater London Authority (GLA). You could be eligible for Shared Ownership if:

- You are at least 18 years old
- You cannot afford to buy a home that suits your household's needs on the open market
- You have savings to cover a mortgage deposit and can obtain a mortgage
- Your household earns £80,000 or less (£90,000 or less inside London)
- you don't own another property elsewhere

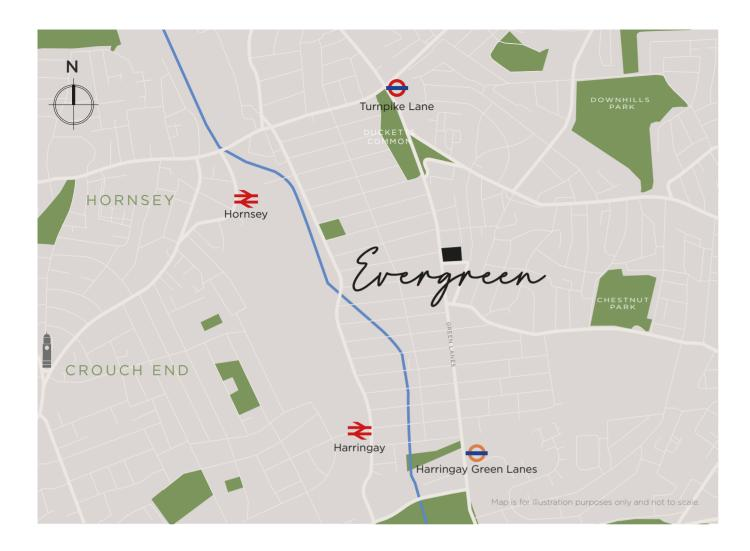
Buyers who currently live or work in the London Borough of Haringey and have a household income under £60.000 will be prioritised.

If you already own a home and need to move but cannot afford to – or you have equity from a recent sale – please contact us, as there are some circumstances under which you may still be eligible.

In some cases, due to criteria set by local authorities, you may be asked to show a connection to the local area where you're looking to buy. For instance, you might need to currently live and/or work there.

Maximum incomes and further eligibility requirements may vary for each scheme. Speak to a member of our sales team if you have any doubts.

Before you purchase a Shared Ownership home, we will put you in touch with an independent mortgage advisor who will assess whether the purchase is affordable for you and take you through all your options.





CALL US 0300 100 0309

E-MAIL US

SHAREDOWNERSHIP@MYCLARIONHOUSING.COM

FIND US

WWW.LATIMERHOMES.COM

VISIT US

EVERGREEN. 590-598 GREEN LANES. HARINGEY N8 ORA

Latimer has taken all reasonable care in the preparation of the information given in this brochure. However, this information is subject to change and has been prepared solely for the purpose of providing general guidance. Latimer does not therefore warrant the accuracy or completeness of this information. Particulars are given for illustrative purposes only. Latimer undertakes continuous product development and any information given relating to our products may vary from time to time. As a result, information on such products is given for general guidance only and does not constitute any form of contract or warranty on our part. The information and particulars set out within this brochure do not constitute, nor constitute part of, a formal offer, invitation or contract (whether from Latimer or any of its related subsidiaries or affiliates) to acquire the relevant property. For the reasons mentioned above, no information contained in this brochure is to be relied upon. In particular, all plans, per spectives, descriptions, dimensions and measurements are approximate and provided for guidance only. Such information is given without responsibility on the part of Latimer. Latimer supports the development of mixed tenure developments, and is proud to provide homes for outright sale and shared ownership. We may change the tenure of some homes subject to demand. Latimer Developments Ltd is part of Clarion Housing Group, a charitable Community Benefit Society (FCA No. 7686). Registered with the Regulator of Social Housing (No. 4865). VAT no. 675646394. Registered office: Level 6, 6 More London Place, Tooley Street, London SE12DA.



WHY BUY WITH LATIMER

Latimer is the private 'for sale' development homes. We don't build and then simply arm of Clarion Housing Group, developing move onto the next site; we create places private homes in thriving, mixed use for families to thrive and all of our work

Clarion Housing Group is the UK's largest provider of affordable housing, with over We also want every Latimer community to residents across the country. As part of Clarion Housing Group, Latimer has an high quality and low carbon properties. unrivalled balance sheet with net assets of over £7bn and a turnover of close to £1bn per annum. For the past 100 years we've been building communities that work for the long term.

The Clarion story started with William and places that succeed. Sutton, a 19th century entrepreneur who gifted his entire fortune (£230 million in today's money) to build affordable housing across major cities in the UK. We have been delivering on his legacy ever since. The majority of homes we build will always be for affordable tenures, but building homes for private sale is crucial for our business to develop both mixed sustainable communities and recycling any profits we make from private sales back into building Whatever the stage of your propertyand maintaining more affordable homes.

What sets Latimer apart is our longterm commitment to the people who live in our is built on strong financial foundations, meaning we are a dependable partner.

125,000 homes and more than 350,000 be socially and environmentally sustainable. That means a consistent commitment to

> Our model is very different to other developers. We don't have shareholders, so we don't face short term demands to make profit at any cost. Instead, we are driven by our commitment to quality, community

> As a group we have a committed development pipeline of over 16,000 new homes and have ambitions to become a top ten home builder in the UK over the next 5-7 years. If you buy a Latimer home you will be buying into an organisation with more than 100 years of history and an enduring commitment to building communities that succeed.

> owning journey, we're here for you. Find out how we can help you get the keys to your very own home.

